

- Awarded design
- Simple installation
- On/Off or 0...10 V control

RC-DO is a room controller from the Regio series with a display. The controller does not have a communication connection.

#### Regio

Regio is a wide series of controllers which handle heating and cooling.

The controllers are divided into three different series, Mini, Midi and Maxi. The Midi controllers are pre-programmed with communication. Maxi consists of freely programmable controllers with communication. The Mini group, to which RC-DO belongs, are pre-programmed, stand-alone controllers.

#### Applications

The Regio controllers are suitable in buildings where you want optimal comfort and low energy consumption, for example offices, schools, shopping centres, airports, hotels and hospitals etc.

See application example on page 3.

#### Design

The controllers have a modern design. The design has been awarded the 2007 "iF product design award".



# RC-DO

Room controller with display

RC-DO is a room controller from the Regio Mini series intended to control heating and cooling in a zone control system.

- Backlit display
- Input for occupancy detector, window contact, condensation detector and change-over function

#### Sensor

The controller has a built-in sensor. An external Pt1000-sensor can also be used.

#### Actuators

RC-DO can control 0...10 V DC valve actuators and/or 24 V AC thermal actuators.

#### Easy to install

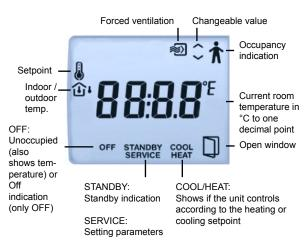
The modular design with a separate bottom plate for wiring makes the whole Regio series easy to install and commission. The bottom plate can be put into place before the electronics are installed. Mounting is directly on the wall or on an electrical connection box.





#### **Display handling**

The display has the following indications:



It is possible to set different parameter values in a parameter menu in the display, using the buttons on the controller. You change parameter values with the INCREASE and DECREASE buttons and confirm changes with the Occupancy button.



#### **Control states**

RC-DO can be configured for different control states/ control sequences:

- Heating
- Heating or cooling via the change-over function
- Heating/Heating
- Heating/Cooling
- Heating/Cooling with VAV-control and forced supply air function
- Heating/Cooling with VAV-control
- Cooling
- Cooling/Cooling

#### **Operating modes**

There are five different operating modes: Off, Unoccupied, Stand-by, Occupied and Bypass. Occupied is the preset operating mode. It can be changed to Stand-by in the parameter menu in the display. The operating modes can be activated via an occupancy detector or the Occupancy button.

Off: Heating and cooling are disconnected. However, the temperature must not drop below the set minimum temperature (Factory setting (FS)=8°C). Operating mode Off is activated on open window.

Unoccupied: The room where the controller is placed

is not used for an extended period, for example during holidays or long weekends. Both heating and cooling are disconnected within a temperature interval with configurable min/max temperatures (FS min=15°C, max=30°C).

**Stand-by:** The room is in an energy save mode and is not used at the moment. This can for example be during nights, weekends, evenings etc. The controller is prepared to change operating mode to Occupied if someone enters the room. Both heating and cooling are disconnected within a temperature interval around the applicable setpoint (FS heating setpoint value=-3°C, cooling setpoint=+3°C).

**Occupied:** The room is in use and is therefore in a comfort mode. The controller regulates the temperature around a heating setpoint (FS=22°C) and a cooling setpoint (FS=24°C).

**Bypass:** The temperature in the room is controlled in the same way as in operating mode Occupied. The output for forced ventilation is also active. Bypass is useful for example in conference rooms, where many people are present at the same time for a certain period of time.

When Bypass has been activated by a press on the Occupancy button, the controller will automatically return to the preset operating mode (Occupied or Stand-by) after a configurable time (FS=2 hours). If an occupancy detector is used, the controller will automatically return to the preset operating mode after 10 minutes absence.

#### Occupancy detector

By connecting an occupancy detector, RC-DO can switch between Bypass and the preset operating mode (Occupied or Stand-by). The temperature is then controlled according to requirement, which saves energy and keeps the temperature at a comfortable level.

#### The Occupancy button

If you press the Occupancy button for less than 5 seconds when the controller is in the preset operating mode, the controller changes to operating mode Bypass. If you press the button for less than 5 seconds when the controller is in Bypass, it changes operating mode to the preset operating mode.

When the Occupancy button is held depressed for more than 5 seconds, the controller changes operating mode to "Shutdown" (Off/Unoccupied), regardless of the current operating mode. Via the display, you can configure which operating mode, Off or Unoccupied, should be activated on "Shutdown" (FS=Unoccupied). If you press the Occupancy button for less than 5 seconds in Shutdown, the controller returns to Bypass.

#### Forced ventilation

Regio has a built-in function for forced ventilation. A short press on the Occupancy button activates output DO1 for example for a damper.

#### Change-over function

RC-DO has an input for change-over that automatically resets output UO1 to operate with heating or cooling function. The input can be connected to sensors of type PT1000 and have the sensor mounted so that it senses the temperature on the supply pipe to the coil.

When the temperature exceeds 22°C, the output function

is set to heating and when the temperature drops below 18°C, the output is set to cooling.

As an alternative, a potential-free contact can be used. When the contact is open the controller works with the heating function and when it is closed, with the cooling function.

To ensure satisfactory functioning using sensor, the system must have continuous primary circuit circulation. When the change-over function is not used, the input must be left disconnected.

#### Setpoint

In Occupied mode, the controller operates from a heating setpoint (FS =  $22^{\circ}$ C), or a cooling setpoint (FS =  $24^{\circ}$ C) that can be changed using the INCREASE and DECREASE buttons.

Pressing on INCREASE increases the current setpoint by  $0.5^{\circ}$ C with each press up to the max. limit (FS = +3°C). Pressing on DECREASE decreases the current setpoint by  $0.5^{\circ}$ C with each press down to the min. limit (FS = -3°C).

Switching between heating and cooling setpoints is done automatically in the controller depending on the heating and cooling requirement.

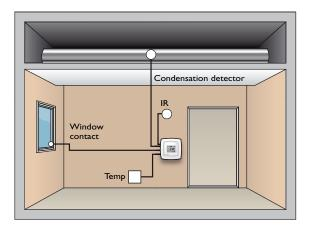
#### **Built-in safety functions**

RC-DO has an input for a condensation detector which prevents condensation. The controller also has frost protection. It prevents frost damages by ensuring that the room temperature does not drop below 8°C when the controller is in Off-mode.

#### Actuator exercise

All actuators are exercised. The exercise takes place at set intervals in hours (FS=23 hours interval). An opening signal is sent to the actuator for as long time as the run time has been configured. Then a closing signal is sent for as long time and the exercise is finished.

### Application example



## Technical data

Supply voltage Internal consumption Ambient temperature Storage temperature Ambient humidity Protection class Display Built-in temperature sensor Material, casing Weight Colour

# CE

# Inputs

External room sensor

Change-over alt. potential-free contact Occupancy detector Condensation detector alt. window contact

#### Outputs

Forced ventilation Valve actuator alt. thermal actuator Valve actuator Thermal actuator Control

Actuator exercise Terminal blocks

#### Setpoint settings in the display

Basic heating setpoint Basic cooling setpoint Setpoint displacement 18...30 V AC, 50...60 Hz
2.5 VA
0...50°C
-20...+70°C
Max 90% RH
IP20
LCD with background illumination
NTC type, measuring range 0...50°C, accuracy ±0.5°C at 15...30°C
Polycarbonate, PC
110 g
Cover: Polar white RAL9010
Bottom plate: Light gray
This product conforms with the requirements of European EMC standards
CENELEC EN 61000-6-1 and EN 61000-6-3, and the requirements of
European LVD standard IEC 60 730-1. It carries the CE mark.

PT1000-sensor, 0...50°C. Suitable sensors are Regin's TG-R5/PT1000,TG-UH/PT1000 and TG-A1/PT1000. PT1000-sensor, 0...100°C. Suitable sensor is Regin's TG-A1/PT1000. Closing potential-free contact. Suitable occupancy detector is Regin's IR24-P. Regin's condensation detector KG-A/1 resp. potential-free contact

24 V AC actuator, max 0.5 A 2 outputs 0...10 V DC, max 5 mA 24 V AC, max 2.0 A Heating or cooling


FS = 23 hours interval Lift type for cable cross-section 2.1 mm<sup>2</sup>

5...40°C 5...50°C ±0...10°C (FS = ±3°C)

# Wiring

Terminal	Designation	Operation
10	G	Supply voltage 24 V AC
11	G0	Supply voltage 0 V
12	DO1	Output for forced ventilation
13-14		No function
20	GDO	24 V AC out common for DO
21	G0	0 V common for UO (when 010 V actuator is used)
22		No function
23	UO1	Output for 010 V valve actuator alt. thermal actuator. Heating or cooling.
24	UO2	Output for 010 V valve actuator alt. thermal actuator. Heating or cooling.
30	AI1	Input for external sensor
31	UII	Input for change-over sensor alt. potential-free contact
32	DII	Input for occupancy detector
33	DI2/CI	Input for Regin's condensation detector KG-A/1 alt. window contact
40	+C	24 V DC out common for UI and DI
41	AGnd	Analogue ground
42-43		No function

# Dimensions



#### Product documentation

Document	Туре		
Instruction Regio RC-DO	Instruction for RC-DO		
Product sheet TG-R4/PT1000, TG-R5/PT	Information about room sensors, outdoor sensors and		
Product sheet TG-UH/PT	strap-on sensors suitable for RC-DO		
Product sheet TG-A1/PT			
Product sheet IR24-P	Information about occupancy detector suitable for RC-DO		
Instruction IR24-P	Instruction for IR24-P		
Product sheet KG-A/1	Information about condensation detector for the Regio controllers		

All product documentation is available at www.regin.se.

Head Office SwedenPhone:+46 31 720 02 00Web:www.regin.seMail:info@regin.se

 Sales Offices

 France:
 +33 | 4| 7| 00 34

 Germany:
 +49 30 77 99 40

 Spain:
 +34 9| 473 27 65

Hong Kong: +852 24 07 02 81 Singapore: +65 67 47 82 33

